Oregon Clean Fuels Program and Greenhouse Gas Reporting Program

2021 Oregon Fuel Reporting System Updates

Training for Organizations Reporting to Both CFP and GHG RP



Overview

- Review changes to online reporting system for entities that report to **both** the CFP and Greenhouse Gas Reporting Program (GHG RP)
- Review sign up and reporting process for CFP and GHG RP
- Common Reporting Issues
- New documentation available
- Questions will be taken at regular intervals as we discuss different aspects of the system and reporting



System Update - Background

- System update to streamline reporting of fuels to the CFP and the Greenhouse Gas Reporting Program (GHG RP) into one combined system
- New elements were added into the system from California's recent updates



System Update – Phased Implementation

- Phase 1: New transaction types for quarterly reporting in CFP to collect data for GHG Reporting Program
 - These have been in use for 2020 reporting
- Phase 2: New reporting elements for the Greenhouse Gas Reporting Program's (GHG RP) Annual Report and a few general updates to the system
 - These are in the latest update
- You will access the updated site from the same URL: https://cfprt.deq.state.or.us/



Oregon fuels reporting updates

- The Clean Fuels Program Reporting Tool has a new name:
 - Oregon Fuels Reporting System or OFRS
- Entities which previously reported to the Greenhouse Gas RP through EZ-Fuels will be using the Oregon Fuels Reporting System beginning with the 2020 annual report
- The system is in the last stages of being updated and will be down for one full day on Tuesday, March 16. You should be able to use the system again on March 17. Let us know if you have any problems accessing the system after 9 a.m. on March 17.

CFP Basics

 Reporting to the Clean Fuels program is required under OAR 340-253-0100 for:

Regulated Parties

- All persons producing or importing into Oregon any regulated fuel: gasoline, diesel, ethanol, biodiesel, renewable hydrocarbon diesel, any blends or constituents of these fuels, and any other liquid or non-liquid transportation fuel not listed
 - If importing less than 500,000 gallons of finished fuels, considered a small importer and only required to report to GHG RP

Credit generators

 CNG, LNG, L-CNG, LPG; Electricity; Hydrogen fuel or hydrogen blend; and Alternative Jet Fuel

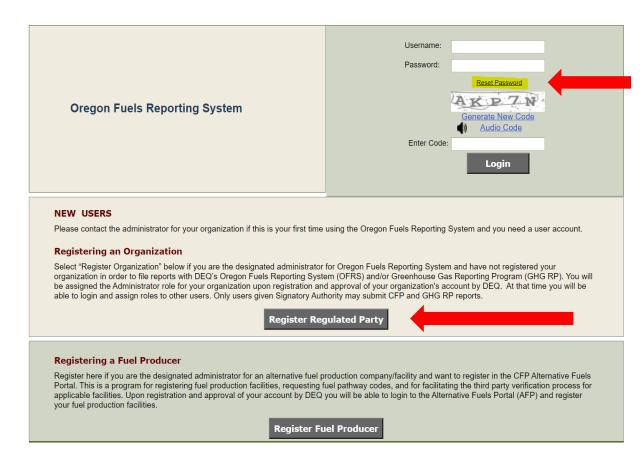
Aggregators

 Authorized by a regulated party or credit generator to act on its behalf and report to the CFP for that entity



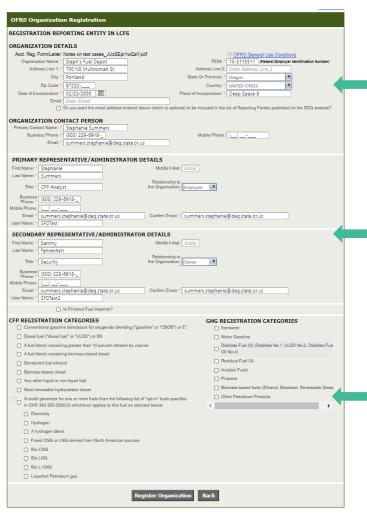
New Additions – Sign in Page

- Reset Password
 - Security questions allow users to reset their own passwords
- Users reporting only to GHG RP who did not have an account in CFP will need to register as a regulated party
- Note: Registered parties reporting to CFP will need to fill out the <u>appropriate registration</u> <u>form</u> to register with the CFP before signing up to use the system.





New Additions – Registration Screen



Organization details, new required fields:

- Date and place of Incorporation
- Organization Contact Person

Primary and Secondary Representatives

- Two representatives needed
- Given Administrator role for company
- New required fields: User Names, Titles, Relationship to Organization
- Contact details

This is where those newly signing up for system will fill out the registration categories

 Those already registered in system will find this on the organization profile tab

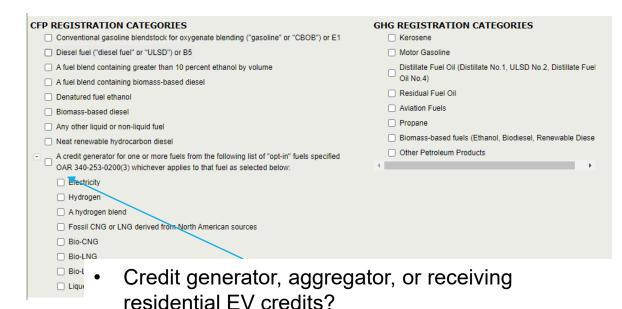


New Additions – Organization Profile/Sign up Screen

Action Item: Organization Profiles need to be updated by all organizations

All organizations:

- Update this screen with all fuels to be reported
- Update fuels under the program you are required to report to
- Reporting to both programs?
 - Select fuels under both CFP and GHG headings, including gasoline and diesel



 Select categories under the CFP Registration categories by selecting and expanding the "opt-in" section



New Additions: Organization Profile – Designated Aggregators

Action Item: Designator Fields

Designated aggregators:

- Click Add Designators button to get the pop up to register entities you are aggregating for
- Upload Aggregator
 Designation form on this page
- You will need the FEIN of your designator to complete this step

If you are a new registrant, this can be filled out during registration in the system

Neat renewable hy					- Botosloven Brookesto		
	A credit generator for one or more fuels from the following list of "opt-in" fuels specified in OAR 340-253-0200(3) whichever applies to that fuel as selected below:			4 Othe	r Petroleum Products		+
Electricity							
☐ Hydrogen							
☐ A hydrogen bler	nd						
☐ Fossil CNG or I	LNG derived from North Amer	rican sources					
☐ Bio-CNG							
☐ Bio-LNG							
☐ Bio-L-CNG							
☐ Liquefied Petrol	laum ana						
Liquened Petro	ieum gas						
FOR AGGREGATOR	RS						
DESIGNATOR ORG	GANIZATION/COMPA	ANY DETAILS					
		Add [esignator(s)			
Designator	Designator	Designator Primary	Designator	Designator	Address	Download	Delete
	Organization/Company		Rusiness				
Organization/Company Name	Organization/Company FEIN	Contact Name	Business Phone	Email			
Organization/Company		Contact Name		Email			
Organization/Company Name		Contact Name		Email	1		
Organization/Company Name No records to display.	FEIN	Contact Name		Email			
Organization/Company Name	FEIN	Contact Name		Email			
Organization/Company Name No records to display.	FEIN	Contact Name		Email			
Organization/Company Name No records to display. Designator Organization Designator Organization	FEIN		Phone	ntor	(Federal Employer Identification N		
Organization/Company Name No records to display. Designator Organization	on/Company Details	Organiza	Phone Designation/Company FEII	ntor			
Organization/Company Name No records to display. Designator Organization Designator Organization Designator Name:	on/Company Details Inter Designator Name Enter Address Line 1	Organiza Desig	Phone Designation/Company FEII	tor V: * 2: Enter Address			
Organization/Company Name No records to display. Designator Organizatio ganization/Company Name.* Designator Address Line 1: * Designator Address Line 1: * Designator Offy: * EDesignator Offy: * Designator Offy: * Desig	con/Company Details Enter Designator Name Enter Address Line 1 Enter City	Organiza Desig	Phone Designation/Company FEII gnator Address Line	itor 1: * 2: Enter Address California	(Federal Employer Identification No. Line 2		
Organization/Company Name No records to display. Designator Organizatio Designator Organizatio Designator Organization Designator Company Name: * Designator Address Line 1: * Designator City: * Designator City: *	con/Company Details Enter Designator Name Enter Address Line 1 Enter City	Organiza Desig Designate	Designation/Company FEII gnator Address Line or State Or Province	itor	(Federal Employer Identification No. S. Line 2 V. S. V. V. V. V. V. V.		
Organization/Company Name No records to display. Designator Organizatio ganization/Company Name.* Designator Address Line 1: * Designator Address Line 1: * Designator Offy: * EDesignator Offy: * Designator Offy: * Desig	Enter Designator Name Enter Address Line 1 Enter City	Organiza Desig Designate	Designation/Company FEII gnator Address Line or State Or Provinc Designator Countr	itor	(Federal Employer Identification No. S. Line 2 V. S. V. V. V. V. V. V.		
Organization/Company Name No records to display. Designator Organization Designator Organization Designator Organization Designator Organization Designator Address Len 1 * E Designator Address Len 1 * E Designator Organization Designator Primary Contact Designator Primary Contact Designator Email * E Designator Email * E	Enter Designator Name Enter Address Line 1 Enter City	Organiza Desig Designate	Designation/Company FEII gnator Address Line or State Or Provinc Designator Countr	itor	(Federal Employer Identification No. S. Line 2 V. S. V. V. V. V. V. V.		
Organization/Company Name No records to display. Designator Organization Designator Organization Designator Organization Designator City * E Designator City * E Designator Zip Code * E Designator Primary Contact Name * E Designator Primary Contact Designator Primary Contact Designator Designation Form.* C	con/Company Details Enter Designator Name Enter Address Line 1 Enter City Enter Primary Contact Nam Enter Primary Contact Nam Enter Email	Organiza Desig Designate	Designation/Company FEII gnator Address Line or State Or Provinc Designator Countr	itor	(Federal Employer Identification No. S. Line 2 V. S. V. V. V. V. V. V.		
Organization/Company Name No records to display. Designator Organization Designator Organization Designator Organization Designator Organization Designator Address Len 1 * E Designator Address Len 1 * E Designator Organization Designator Primary Contact Designator Primary Contact Designator Email * E Designator Email * E	con/Company Details Enter Designator Name Enter Address Line 1 Enter City Enter Primary Contact Nam Enter Primary Contact Nam Enter Email	Organiza Desig Designate	Designation/Company FEII gnator Address Line or State Or Provinc Designator Countr	itor	(Federal Employer Identification No. S. Line 2 V. S. V. V. V. V. V. V.		
Organization/Company Name No records to display. Designator Organization Designator Organization Designator Organization Designator City * E Designator City * E Designator Zip Code * E Designator Primary Contact Name * E Designator Primary Contact Designator Primary Contact Designator Designation Form.* C	con/Company Details Enter Designator Name Enter Address Line 1 Enter City Enter Primary Contact Nam Enter Primary Contact Nam Enter Email	Organiza Desig Designate	Designation/Company FEII gnator Address Line or State Or Provinc Designator Countr	itor	(Federal Employer Identification No. S. Line 2 V. S. V. V. V. V. V. V.		
Organization/Company Name No records to display. Designator Organization Designator Organization Designator Organization Designator City * E Designator City * E Designator Zip Code * E Designator Primary Contact Name * E Designator Primary Contact Designator Primary Contact Designator Designation Form.* C	con/Company Details Enter Designator Name Enter Address Line 1 Enter City Enter Primary Contact Nam Enter Primary Contact Nam Enter Email	Organiza Desig Designate	Designa tion/Company FEII gnator Address Lini or State Or Provinc Designator Countr ttor Business Phon	itor	(Federal Employer Identification No. S. Line 2 V. S. V. V. V. V. V. V.		
Organization/Company Name No records to display. Designator Organization Designator Organization Designator Organization Designator City * E Designator City * E Designator Zip Code * E Designator Primary Contact Name * E Designator Primary Contact Designator Primary Contact Designator Designation Form.* C	con/Company Details Enter Designator Name Enter Address Line 1 Enter City Enter Primary Contact Nam Enter Primary Contact Nam Enter Email	Organiza Desig Designati Designa	Designa tion/Company FEII gnator Address Lini or State Or Provinc Designator Countr ttor Business Phon	itor	(Federal Employer Identification No. S. Line 2 V. S. V. V. V. V. V. V.		
Organization/Company Name No records to display. Designator Organization Designator Organization Designator Organization Designator Organization Designator City. * Designator City. * Designator City. * Designator Zip. Code. * Designator Primary Contact Designator Primary Contact Designator Designator Form. * Designator Designation Form. * Designation Designation Form. * Designator Designation Form. * Desig	enter Designator Name Inter Address Line 1 Inter City Inter Primary Contact Nam Inter Email Choose File No file chosen	Organiza Designat Designat Add Car	Designa tion/Company FEII pnator Address Lin or State Or Provinc Designator Countr tor Business Phon	itor	(Federal Employer Identification No. S. Line 2 V. S. V. V. V. V. V. V.		
Organization/Company Name No records to display. Designator Organization Designator Organization Designator Organization Designator Organization Designator City. * Designator City. * Designator City. * Designator Primary Contact. * Designator Organization/Company Or	enter Designator Name Inter Address Line 1 Inter City Inter Primary Contact Nam Inter Email Choose File No file chosen	Organiza Designato Designato Add Car Or Primary Designator Business	Designa tion/Company FEII gnator Address Lini or State Or Provinc Designator Countr ttor Business Phon	itor	(Federal Employer Identification No. S. Line 2 V. S. V. V. V. V. V. V.	imber)	
Organization/Company Name No records to display. Designator Organization Designator Organization Designator Organization Designator Organization Designator Organization Designator City: Designator City: Designator Primary Contact Designator Primary Contact Designator Primary Contact Designator Designator Email: Designator Designator ECQUIRED	con/Company Details Center Designator Name Center Address Line 1 Center City Center Primary Contact Nam Center Primary Contact Nam Contact File No file chosen	Organiza Designator Add Car Designator Designator	Designation/Company FEII pnator Address Lin or State Or Provinc Designator Countr tor Business Phon	tior 2. Enter Address .: California California STATES	Gederal Employer Identification No. Line 2 V V V V V V V V V	imber)	



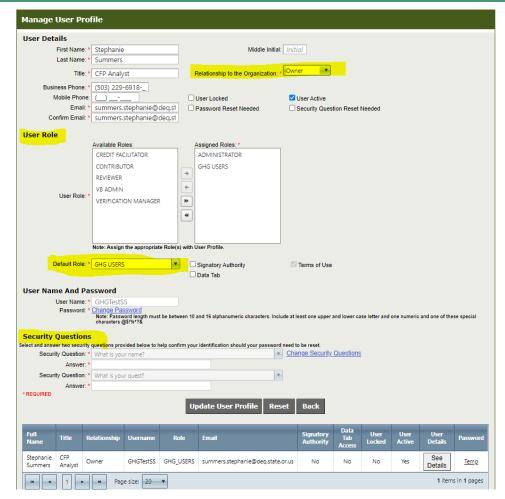
New Additions: User Profile Tab

Action Items: New Fields

Required fields:

- Title
- Relationship to Organization
- Default Role
- Security Questions

Admin has ability to add users and to add/remove roles for users on this screen





Credit Generators/Aggregators: Registering Fuel Supply Equipment

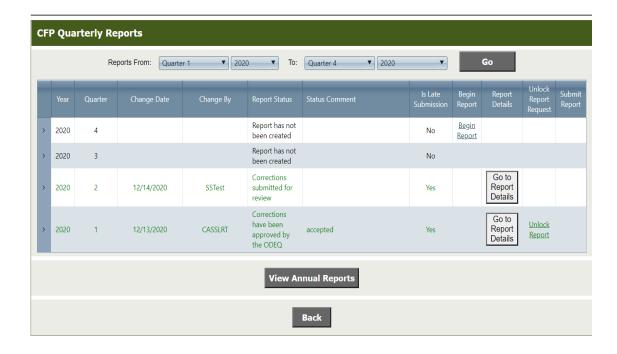
- Updated FSE Registration Guide is available on the website on the OFRS page
- Updated FSE registration spreadsheet found on Home tab requires yes/no on if the entity registering is aggregating for another company
 - If yes, the FEIN of the company you are aggregating for is required to be uploaded in the spreadsheet for each FSE
- Propane FSE columns are now included
- <u>Fuel Supply Equipment detail form</u> required for:
 - Forklifts, eTRU, eCHE, and eOGV
 - Please note that eCHE and eOGV are being added in the current rulemaking going before the EQC for approval later this month and are not yet in our rules
- System now has the capability to handle start/stop dates for FSE



Reporting Process for CFP

CFP Reporting

- Remains largely the same as previous years of reporting
- Updated user guide contains detailed instructions on:
 - Adding fuels
 - Adding transactions
 - Adding Reporting Manually or by Upload
 - Submitting reporting



Only receiving Residential EV Credits? Ensure the credit balance tab will reflect an accurate credit balance:

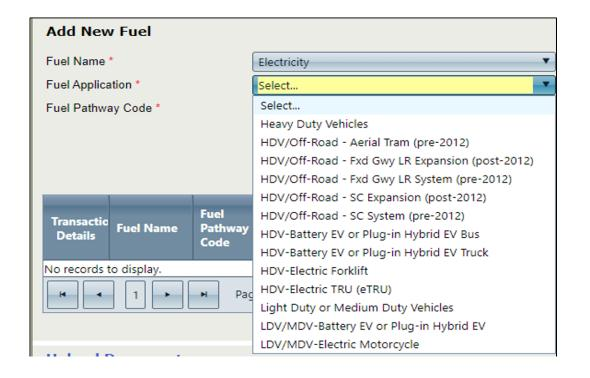
- Submit "no transaction" reports quarterly
- Submit annual report



CFP Reporting: Adding Fuels

Add:

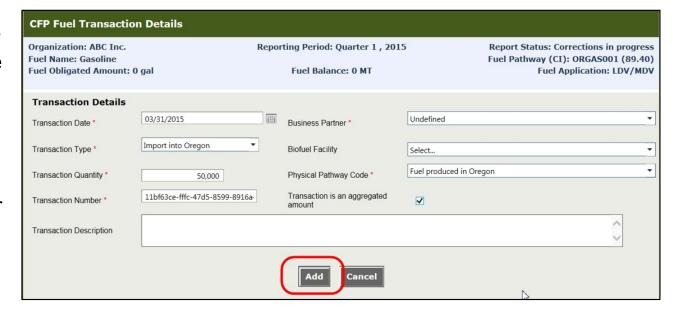
- Fuel Name
- Fuel Application
- Fuel Pathway Code



CFP Reporting: Adding Transactions

Add:

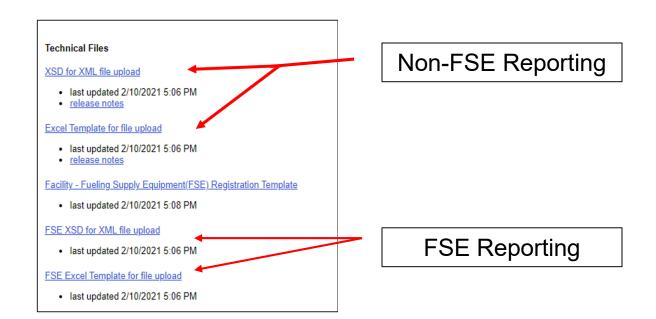
- Transaction Date
- Transaction Type
- Transaction Quantity
- Transaction Number
- Business Partner
- Biofuel Facility, if needed
- Check the box if aggregated
- Transaction Description





CFP Reporting: Uploading Transactions

Technical Files found on home tab can be used to enter many transactions at one time



Regulated Entities/Transaction Types: Import and Position holder transactions

Import transactions:

- Import within the bulk system: fuel is going to a terminal or directly to a Producer to be dispensed or used for production
- Import outside the bulk system: fuel is going to intermediate storage or directly to retail sites
 - Import (and export) transactions should tag the Undefined business partner (14-9876543)

Position holder transactions:

- All sales below the rack must be reported whether the fuel is staying in state or being exported
- Position holder sale for export: fuel is going to be exported, tag business partner, can aggregate by business partner and month or quarter, can tag Undefined (14-9876543) business partner if that company is not registered in system
- **Position holder sale without obligation**: fuel is being delivered in state, tag business partner or can aggregate to Undefined (14-9876543) business partner by month and quarter
- Purchase below the rack for export: must be used by entity buying fuel below the rack and exporting, tag and aggregate by business partner and month or quarter, and must also use an Export out of Oregon distribution system transaction for those gallons



Regulated Entities/Transaction Types: Import and Position holder transactions

Position holder sale transaction example:

- If Company B buys fuel below the rack from Company A and then exports it out of state:
 - Company A reports this as a Position holder sale for export and selects Company B as the business partner in the transaction
 - Company B reports the transaction as a Purchase below the rack for export and selects Company A as the business partner
 - Company B also enters another transaction "Export out of the Oregon distribution system" and selects the Undefined business partner for that transaction

Regulated Entities/Transaction types: Purchase/Sale with/without Obligation

Purchase or Sale with or without obligation

- Use for:
 - Transactions above the rack
 - Sales below the rack going to in state Producers
 - Producers will report their sales as Position holder sales
 - Sales below the rack going to exempt uses
 - "Flash sales"
 - Seller owning fuel in terminal reports as Sale with or without obligation
 - Second party owns fuel momentarily before selling to entity picking up below rack
 - Second party reports sale to third party using one of the Position holder transaction types and must tag business partner
 - Third party reports purchase if the fuel is being exported as Purchase below the rack for export



Regulated Entities/Transaction types: Purchase/Sale with/without Obligation

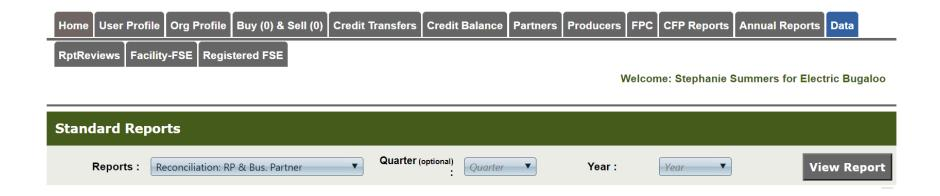
Purchase with or without obligation and Sale with or without obligation example:

- Company A sells fuel to Company B at the rack and Company B immediately sell it to Company C, who is buying it below the rack and indicates it will be delivered it in state
- This is a "flash sale"
 - In this case, Company A reports the sale to Company B as a Sale with or without obligation and selects Company B as the business partner
 - Company B reports the purchase as a Purchase with or without obligation and selects
 Company A as the business partner
 - Company B reports the sale to Company C as a Position holder sale without obligation and selects Company C as the business partner
 - Company C would not be required to report the purchase, as it is being delivered in state
- Company C ends up delivering the fuel out of state instead of in state
 - If Company C ended up delivering the fuel out of state after the purchase, Company C informs Company B of that change or the companies would discover the discrepancy during the reconciliation period
 - Company B updates the transaction in their reporting as a Position holder sale for export
 - Company C updates their reporting to Purchase below the rack for export and adds an Export out of Oregon distribution system transaction for those gallons



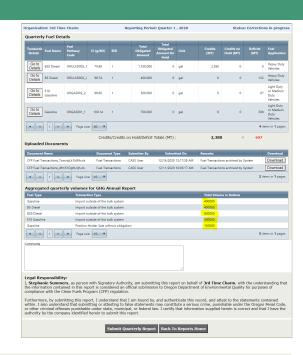
CFP Reporting: Reconciling with Business Partners

 For those reporters reporting transactions with business partners, the second half of the 3 month reporting period for each quarter should be used to reconcile transactions with those business partners



Submit screen: CFP Quarterly Report

Once transactions are submitted, use the submit button on the CFP Reports tab to submit for the reporting period

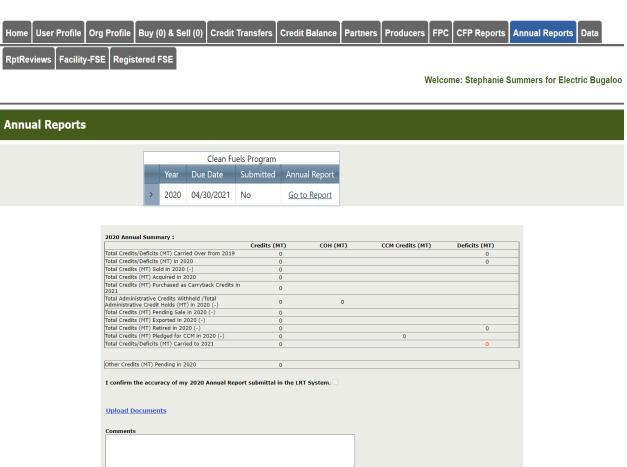


Fuel Type	Iumes for GHG Annual Report Transaction Type	Total Volume in Gallons
Renewable Diesel	Import outside of the bulk system	30000
Gasoline	Import outside of the bulk system	400000
B5 Diesel	Import outside of the bulk system	400000
B20 Diesel	Import outside of the bulk system	800000
E10 Gasoline	Import outside of the bulk system	300000
H 1 H	Page size: 10 ▼	5 items in 1 page



Submit screen: CFP Annual Report

- Annual Report tab
- Summary of all 4 quarters and an annual summary table
- Check the accuracy confirmation box and click Submit Annual Report





Fuel Suppliers and In-State Producers

- Required to report emissions from combustion of <u>all</u> fuels supplied within Oregon (<u>OAR 340-215-0110</u>)
- Emissions quantified using methodology in 40 C.F.R. part 98, subpart MM for CO₂ emissions and subpart C for CH₄ and N₂O emissions

Current Reporting Requirements

Applicability

- Applies to all fossil and biomass-derived fuel types
- Applies to any person who:
 - 1. Is subject to the Oregon Motor Vehicle and Aircraft Fuel Dealer Tax
 - 2. Is subject to the Oregon Use Fuel Tax, **OR**
 - 3. Produces, imports, sells, or distributes at least 5,500 **gallons** of gasoline, distillate fuel oil, biofuels, or aircraft fuel (or 10,500 **gallons** of propane) in a year.

Current Reporting Requirements

Applicability

- To reduce duplicative reporting and compliance costs, DEQ only requires reporting from two categories of supplier:
- Position Holders: Company that disburses fuel from a terminal

Terminal: Large fuel storage and distribution facility, generally supplied by a pipeline, rail, or vessel.

Current Reporting Requirements

Applicability

- To reduce duplicative reporting and compliance costs, DEQ only requires reporting from two categories of supplier:
- Fuel Importers: Company that imports fuels from outside Oregon.
 - Only applies to fuels that do not go to a Terminal
 - Most often applies to fuel imported by truck



 New transaction types transfer data from CFP reporting to GHG reporting

"Position Holder Sale Without Obligation" →

"Position Holder"

"Import Outside the Bulk System" →

"Fuel Importer"



Key Reporting Changes:

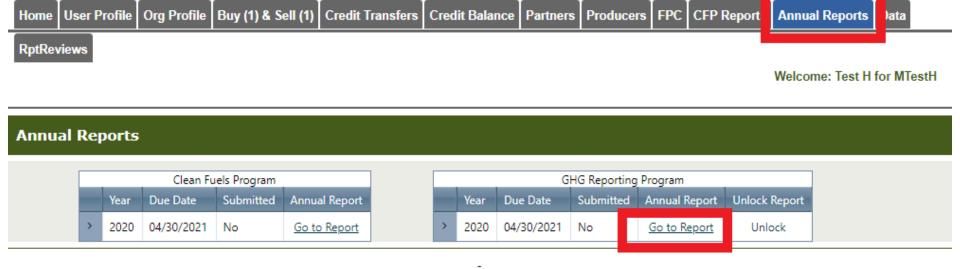
- All volumes reported in gallons (not barrels)
- Separately add any non-CFP fuels (e.g. propane, aviation fuel)
- Blended fuel types must be input separately

100 gallons of B20 = 80 gallons of diesel + 20 gallons of biodiesel



How to Report

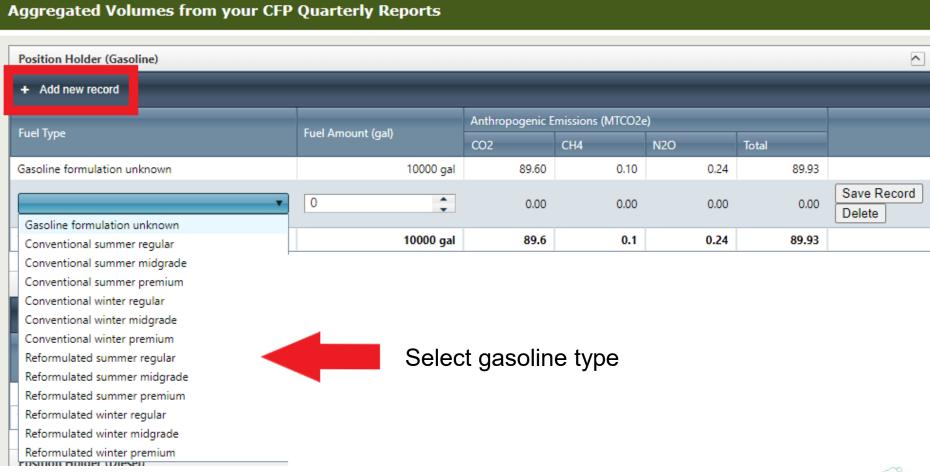
CFP Online System Home

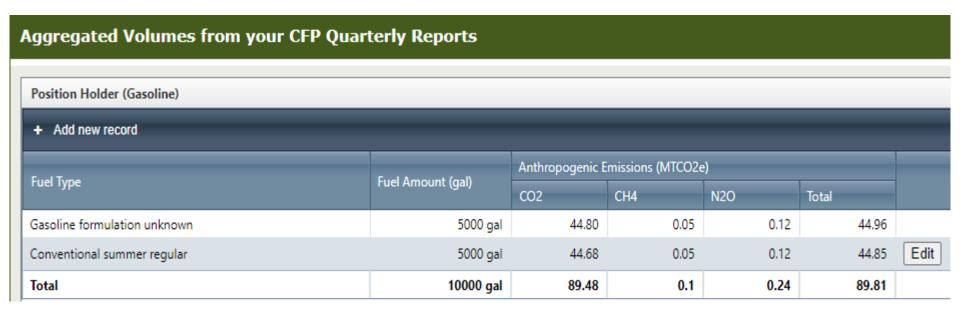


Visit CFP Home | Visit GHG RP Home

Terms of Use

Back to Top



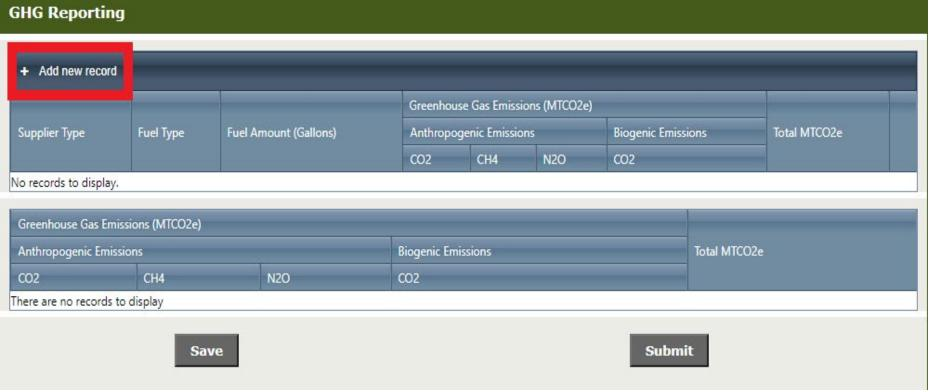


Specified fuel type is removed from the unknown total

Biofuels are listed together at the bottom of the CFP aggregate data

Other Fuels						
Supplier Type	Fuel Name	Fuel Amount (Gal)	Biogenic Emissions (MTCO2e)	Anthropogenic Emiss	sions (MTCO2e)	Total (MTCO2e)
			CO2	CH4	N2O	
Fuel Importer	Biodiesel	500	4.71	0.00	0.00	4.71
Position Holder	Biodiesel	2000	18.84	0.01	0.01	18.86
Fuel Importer	Ethanol	1000	5.77	0.00	0.00	5.77
Position Holder	Ethanol	0	0.00	0.00	0.00	0.00
	Total	3500	29.32	0.01	0.01	29.34

Reporting GHG-only fuels



Reporting GHG-only fuels

GHG Reporting



GHG Reporting + Add new record Greenhouse Gas Emissions (MTCO2e) Fuel Amount **Biogenic** Fuel Type Anthropogenic Emissions Supplier Type Total MTCO2e (Gallons) Emissions N20 CO₂ CH4 CO₂ Fuel Importer Aviation gasoline 10000 gal 83.10 0.21 0 83.39 0.09 Greenhouse Gas Emissions (MTCO2e) Anthropogenic Emissions **Biogenic Emissions** Total MTCO2e CO2 CH4 N20 CO2 There are no records to display Submit Save

What to check for when reporting and submitting

- Make sure transactions are behaving as you would expect for CFP reporting and GHG reporting
- Check the "Aggregated quarterly transactions for GHG Reporting" table at the bottom of the **Submit** screen of the CFP quarterly report to ensure fuels are summing correctly
- When submitting CFP quarterly report, review for correctness, reconcile with business partners, and submit – do the same when submitting the CFP annual report
- When submitting GHG annual report, add data as requested/needed, review for correctness and submit



Important Reporting Dates

CFP Program

Report	Period Covered	Deadline	
First calendar quarter	January - March	June 30	
Second calendar quarter	April - June	September 30	
Third calendar quarter	July - September	December 31	
Fourth calendar quarter	October - December	March 31	
Annual Report	January – December	April 30	

GHG Program

Annual Report	January – December	April 30	
		<i>-</i> -	

Common Reporting Issues

CFP Reporting

- Not including import or position holder transactions
- Position holders not reporting below the rack sales for volumes staying in state
- Below the rack exporters not reporting Export out of Oregon Distribution system for those gallons
- Not reconciling with business partners before submitting report

GHG Fuels Reporting

Position Holder vs.
 Fuel Importer

Resources

CFP Reporting

- OFRS Reporting Guide
- FSE Registration Guide
- FSE Detail Form
- FAQ

Greenhouse Gas Reporting Resources and Forms

- Reporting Protocol
- How to Determine Fuel Type
- OFRS User Guides

Questions?

CFP Reporting

GHG Fuels Reporting

Stephanie Summers

• OregonCleanFuels@deq.state.or.us

Matt Steele

GHGReport@deq.state.or.us